

December 2024 Shelter Report 🔐 🔘



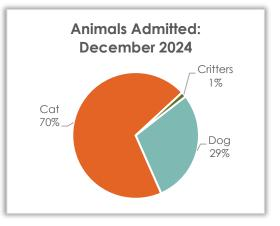


Total Live Animal Admission - December 2024

Animals Admitted

During December, 152 animals were admitted. Of the animals taken in, 28.9% were dogs and 69.7% were cats.

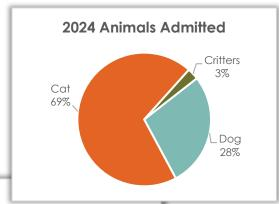
Animal	Dec 2024	Dec 2023	Dec 2022
Dog	44	83	73
Cat	106	94	96
Critters	2	14	8
Total	152	191	177



Total Live Animal Admission – Year-to-Date 2024

Animals Admitted

During 2024, 3,057 animals were admitted. Of the 3,057 animals taken in, 27.7% were dogs, 69.5% were cats, and 2.8% were critters, primarily domestic rabbits and guinea pigs.





Animal	YTD 2024	YTD 2023	YTD 2022
Dog	847	853	897
Cat	2,125	1,986	1,639
Critters	85	85	63
Total	3,057	2,924	2,599



December 2024 Shelter Report (1)

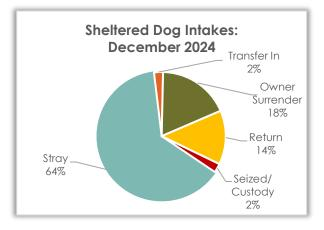




Sheltered Dog Intake - December 2024

Sheltered Dog Intakes

There were 44 live dogs admitted to the shelter in December: 63.6% were strays, 18.2% were owner surrenders, and 2.3% were transferred in from other shelters and/or rescues.

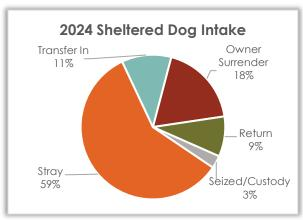


Dog Intake Reason	Dec 2024	Dec 2023	Dec 2022
Stray	28	50	45
Transfer In	1	13	9
Owner Surrender	8	9	11
Return	6	7	8
Seized/Custody	1	4	0
Total	44	83	73

Sheltered Dog Intake – Year-to-Date 2024

Sheltered Dog Intakes

So far in 2024, there have been 847 dogs admitted to the shelter - 58.6% were strays, 18.5% were owner surrenders, and 11.1% were transferred in from other shelters and/or rescues.



Dog Intake Reason	YTD 2024	YTD 2023	YTD 2022
Stray	496	556	550
Transfer In	94	108	147
Owner Surrender	157	110	137
Return	76	68	56
Seized/Custody	24	11	7
Total	847	853	897



December 2024 Shelter Report 🕜 💟

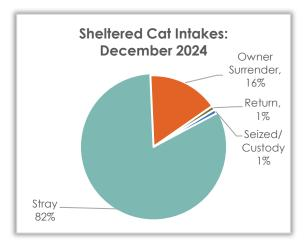




Sheltered Cat Intake – December 2024

Sheltered Cat Intakes

There were 87 live cats admitted to the shelter in December: 82.1% were strays and 16.0% were owner surrendered.

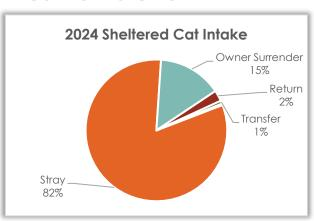


Cat Intake Reasons	Dec 2024	Dec 2023	Dec 2022
Stray	87	65	81
Owner Surrender	17	15	11
Return	1	8	4
Transfer	0	6	0
Seized/Custody	1	0	0
Total	106	94	96

Sheltered Cat Intake - Year-to-Date 2024

Sheltered Cat Intakes

So far in 2024, there have been 2,125 live cats admitted to the shelter - 81.9% were strays and 14.6% were owner surrendered.



Cat Intake Reasons	YTD 2024	YTD 2023	YTD 2022
Stray	1,740	1,492	1,306
Owner Surrender	310	346	217
Return	53	70	41
Transfer	15	77	74
Seized/Custody	7	1	1
Total	2,125	1,986	1,639



December 2024 Shelter Report 🕝 🔘

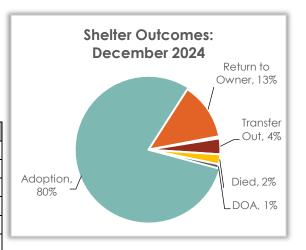




Shelter Animal Outcome - December 2024

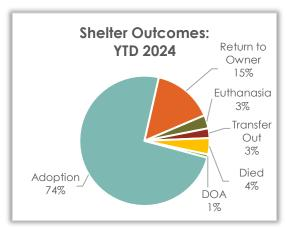
During December a total of 224 pets went home again; 179 pets were adopted, and 29 were returned to their owner.

Outcome Breakdown	Dec 2024	Dec 2023	Dec 2022
Adoption	179	229	264
Return to Owner	29	35	49
Euthanasia	1	3	8
Transfer Out	8	0	2
Died	5	1	2
DOA	2	1	0
Total	224	269	325



Shelter Animal Outcome - YTD 2024

So far this year a total of 3,058 pets went home again! 2,275 pets were adopted, and 460 were returned to their owner.



Outcome Breakdown	YTD 2024	YTD 2023	YTD 2022
Adoption	2,275	2,274	1,826
Return to Owner	460	450	542
Euthanasia	101	89	99
Transfer Out	74	11	8
Died	124	82	56
DOA	24	20	10
Total	3,058	2,926	2,541



December 2024 Shelter Report 🔐 🔘



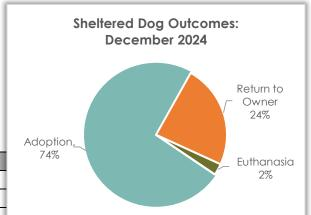


Sheltered Dog Outcome - December 2024

Sheltered Dog Outcomes

Outcomes in December for dogs admitted to the shelter were primarily adoption (73.7%) and return to owner (23.7%).

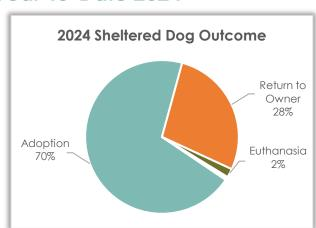
Dog Outcome	Dec 2024	Dec 2023	Dec 2022
Adoption	28	55	63
Return to Owner	9	26	24
Euthanasia	1	1	4
Transfer Out	0	0	1
Died	0	1	0
DOA	0	0	0
Total	38	83	92



Sheltered Dog Outcome – Year-to-Date 2024

Sheltered Dog Outcomes

Outcomes so far this year for sheltered dogs were primarily adoption (69.8%) and return to owner (27.6%).



Dog Outcome	YTD 2024	YTD 2023	YTD 2022
Adoption	601	531	517
Return to Owner	238	289	344
Euthanasia	16	13	32
Transfer Out	0	0	5
Died	3	5	1
DOA	3	2	2
Total	861	840	901



December 2024 Shelter Report 🔐 🔘



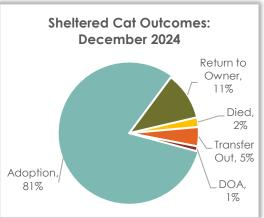


Sheltered Cat Outcome - December 2024

Sheltered Cat Outcomes

Outcomes in December for cats admitted at the shelter were primarily adoption (81.0%) and reclaim/return to owner (11.2%).

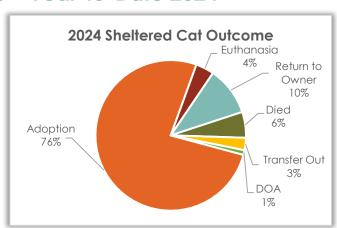
Cat Outcome	Dec 2024	Dec 2023	Dec 2022
Adoption	145	166	196
Euthanasia	0	2	4
Return to Owner	20	9	25
Died	4	0	2
Transfer Out	8	0	1
DOA	2	1	0
Total	179	178	228



Sheltered Cat Outcome - Year-to-Date 2024

Sheltered Cat Outcomes

Outcomes so far this year for sheltered cats were primarily adoption (76.4%) and reclaim/return to owner (10.5%).



Cat Outcome	YTD 2024	YTD 2023	YTD 2022
Adoption	1,610	1,660	1,242
Euthanasia	83	76	67
Return to Owner	221	160	198
Died	117	77	51
Transfer Out	56	11	2
DOA	21	18	8
Total	2,108	2,002	1,568



December 2024 Shelter Report 🕜 🔘





Clinic Operations – December 2024

Successful Surgeries by Client

Clinic Clients	Dec 2024	Dec 2023	Dec 2022
Public Clients	85	103	4
A Little R & R Animal Sanctuary	0	5	0
Albert's Dog Lounge	0	3	0
Community Pet Rescue	0	4	6
Care for Pets	2	29	4
Community Cat	0	4	8
Friend's of Noah	0	1	5
Hope's Legacy & Trust	0	6	0
HSSW	88	149	191
The Labrador Connection	0	2	0
Touched by a Paw	0	5	0
Winnebago County Animal Services	0	118	0
Total	175	429	218

Spay/Neuter Surgeries Totals

Dec 2024

	Dog	Cat	
Spay	27	62	89
Neuter	18	68	86
Total	45	130	175

Dec 2023

	Dog	Cat	
Spay	57	162	219
Neuter	66	144	210
Total	123	306	429

Dec 2022

	Dog	Cat	
Spay	15	107	122
Neuter	17	79	96
Total	32	186	218



December 2024 Shelter Report 🕜 🔾





Vaccine Totals

Vaccines	Administered Dec 2024	Administered Dec 2023	Administered Dec 2022
Bordatella – Intranasal	23	28	0
Bordatella – Oral	5	3	21
DA2PP	36	39	27
DA2PP/Lepto	22	3	2
FeLV	6	3	1
FVRCP	88	118	48
Lepto	14	26	6
Lyme Disease	13	11	6
Rabies (1-year)	103	148	62
Rabies (3-year)	22	18	9
Total	332	397	182



December 2024 Shelter Report 🕜 🔾





Service Totals

Services	Provided Dec 2024	Provided Dec 2023	Provided Dec 2022
Amputation	0	1	1
Anal Gland Expression	2	0	0
CBC/Chemistry Send Out	1	2	0
CVI	0	3	0
Cremation (group)	0	1	0
Cryptorchid Surgery	0	3	0
Cystotomy – Canine	0	1	0
Dental Prophylaxis	0	3	0
Ear Cleaning	19	15	4
Ear Cytology	2	1	0
Ear Tip	3	29	6
Euthanasia	0	1	0
Exam, Physical	90	83	71
Exam, Recheck	37	21	0
Fecal Test	4	4	0
FeLV/FIV Test	5	10	12
Giardia Test	1	0	0
Heartworm 4DX Test	2	3	5
Heartworm Test	12	29	0
Histopathology – Single Site	0	1	0
Idexx Snap 4Dx Test	5	6	0
IV Catheter	5	0	0
IV Fluids	3	0	0
Microchip Insertion	0	133	13
Miscellaneous	22	1	0
Nail Trim	28	121	14
Prescription Fee	3	5	1
Pyometra – Emergency	1	0	0
Pyometra (Dog)	2	0	0
Radiograph 2 View	1	1	0
Sedation Only	0	1	0
Urinalysis	1	1	0
Urinalysis – Strip	1	0	0
Urinalysis – Procyte DX	1	0	0
Total	251	480	127